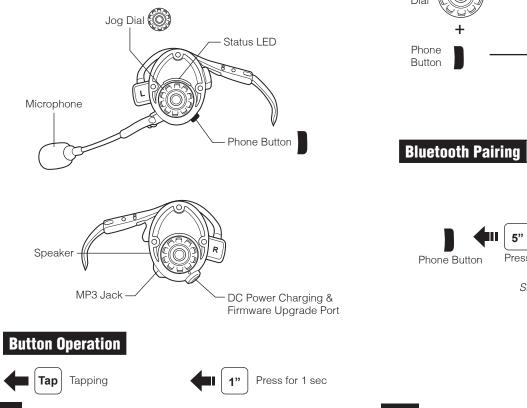
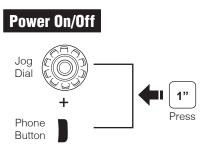
SPH10 Quick Start Guide

A full version of the manual is downloadable at <u>www.sena.com</u>.





5"

Press

Status LED

Phone Button

Phone, MP3 and GPS

Volume Adjustment

Select Sena SPH10

Enter 0 0 0 0 PIN

Bluetooth

Device A

Device B

Sena SPH10 v1.0





Mobile Phone

Тар



Phone Button End



Ų



Voice Command







Reject

2" Press Jog Dial

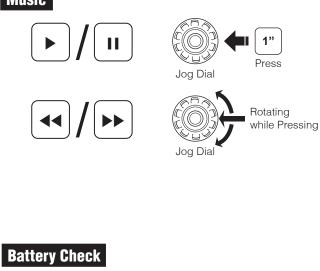


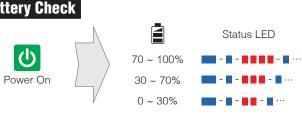


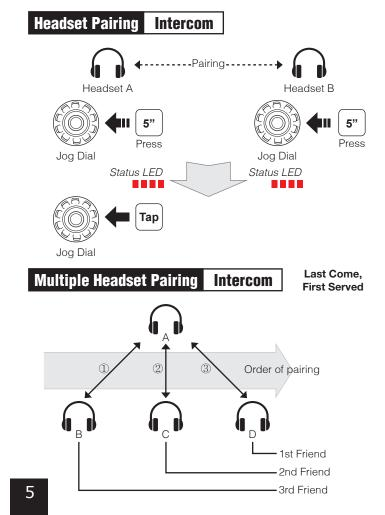
Call Transfer

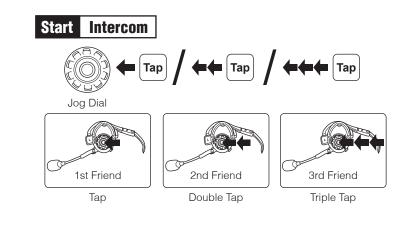
3

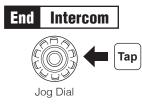












A full version of the manual is downloadable at www.sena.com.

Sena Technologies, Inc.



6

www.sena.com
Customer Support : support.senabluetooth.com
Tel: 408-300-9797 E-mail : support@sena.com