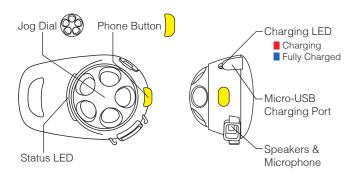
SMH5-FM Quick Start Guide

A full version of the manual is downloadable at www.sena.com











Button Operation

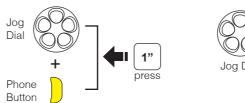


Installation

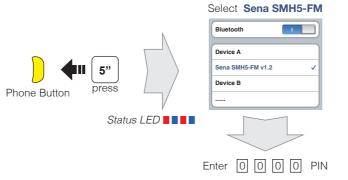




Power On/Off **Volume Adjustment**







Mobile Phone











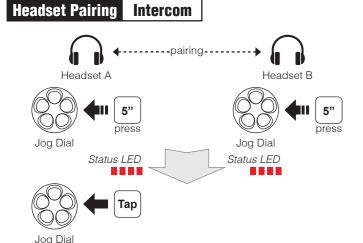




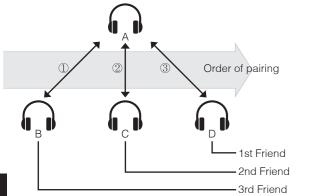


Battery Check



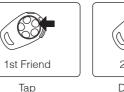






Start Intercom









Triple Tap



while Pressing

End Intercom



Factory Reset



Radio On/Off



Radio Seek Stations





Radio Scan Up FM Band



Save to preset while scanning

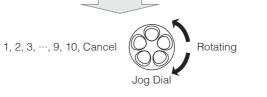




Phone Button

Radio Save or Delete Preset









Radio Move to Preset Station

Phone Button

RDS (Radio Data System) On/Off



Refer to the full version of the manual for Temporary Preset and



 $|1| \rightarrow |2| \rightarrow \cdots |5| \cdots \rightarrow |9| \rightarrow |10|$





Large Speakers with Locking-type Connector



Slim Speakers

Helmet Clamp Kit- Wired Microphone

Optional Accessories

Attachable Boom Microphone

Wired Microphone

A full version of the manual is downloadable at www.sena.com.



Customer Support : support.senabluetooth.com Tel: 408-300-9797 E-mail: support@sena.com

SENA

Sena Technologies, Inc.